9:00 – 10 am	10 -11 am	11-	11.15-12.15 pm	12.15 –	1.15 -2:15 pm		
Close Reading	<u>English</u>	11.15	<u>Maths</u>	1.15 pm	Art and Spanish		
All reading learning will be linked to a	LO: to generate ideas for my		M.L.O. to recall number bonds	Lunch	Art		
book or text from Fiction Express or			Spend at least ten minutes on Top		LO: to plan and sketch cave		
Active Learn.	poem		Marks Hit the Button – Number		paintings		
Our text this week is	We have looked at the poem,' The		bonds.		paintings		
'Tricks' by Cethan Leahy.	Magic Box,' by Kit Wright. Yesterday		Go on up to 10, Up to 20 and Up		Today we are going to look at		
We are reading Chapter 2	we thought of what we could put in	Break	to 100 and complete some of the activities to recall number bonds		some examples of Cave Art		
this week.	the box/hat based on using our		for 10, 20 and 100		What is Cave Art?		
https://en.fictionexpress.com/book/tricks/	senses.		https://www.topmarks.co.uk/maths		Watch the video clips below to		
	Today we are going to use those		-games/hit-the-button		find out more		
LO: to use evidence from the	ideas with given sentence starters.				https://www.youtube.com/watch		
text to justify my answers.	These are below for you to use.		L.O. to use column to		?v=ZjejoT1gFOc		
Start by reading Chapter 2 from 'Tricks'			<u>subtract</u>				
by Cethan Leahy.	Here are my two examples for you to		Activity 1		https://www.youtube.com/watch		
	look at.		Today we are going to recap		?v=V6I1ZyJjqrs		
<u>Starter</u>			using column to subtract		<u>·····································</u>		
spindly	The smell of hot, newly		Watch this video clip to remind ourselves		Twinkle PPT		
cowered	baked bread being taken out		https://www.youtube.com/watch?v				
morphed	_		=8JS397L9YfM		Write down five facts you have		
	of the oven.				learnt about cave paintings		
Include these words in your own			Now you have a go at these –				
sentences.	The taste of ice, cold water		63 – 25 =		Have a look at the examples		
	sliding down my throat on a		274 - 138 =		below on the resources page.		
In today's lesson we are going to use	hot day						
APE to help us answer questions. Remember:	Ποι ααγ		We are going to subtract amounts		Sketch out some ideas for your		
			of money so we need to use place		'Cave Painting'. You can sketch		
A – answer it	Now complete the activity below.		value very carefully and remember to always have the		three or four designs and		
P - prove it			decimal point in the same place		remember to use shading and		
E – explain it			value column – watch video clip to		hatching techniques, from last		
			remind you		week		
Modelled example			Now you try £8.36 - £1. 25 =				
I have read an extract and used APE to			\pounds 4. 73 - £2.39 =				
help me answer the question. Have a							
look at my example			Explain you have a £5 note and				
			want to work out how much				

Activity Now it is your turn to answer some	change you'll get from buying a monster.	Spanish Click on the Speekee links below
questions. Remember to use APE.	When we write an amount of money with two zeros using column we have borrow from the furthest digit that isn't a zero. Watch the video clip to remind ourselves	Unit 17 – Who is it? https://www.speekee.com/blended- classroom/8159859a824311ba33ba69 124bb84d243cc9a334
	<u>https://www.youtube.com/watch?v</u> <u>=ML1KoW9JMwA</u>	Unit 18 – What's in the bag? <u>https://www.speekee.com/blended-</u>
	Write $\pounds 5.00 - \pounds 2.80 =$, Make sure you write the money notation, \pounds , and use column and	classroom/dc1fb83fa71198d71270bff e9c87c57b927cf88f
	place value to solve it	Write down the new Spanish vocabulary you have learnt during this unit
	Activity 2:L.O. to use column to subtractChoose three toys from the Monster Toy Shop and calculate how much change you will receive back if you pay for each one using a £5.00 note. Use column	Super Learning! To finish this afternoon's learning please choose a book to either read in silence or to an adult for at least 10 minutes. Remember to discuss the book with someone in your family.
	e.g. £5.00 - <u>£2.80</u>	
	Challenge: L.O. to use column to subtract Solve money word problems	

Please send your completed work to <u>3A@marshill.bham.sch.uk</u> / <u>3W@marshill.bham.sch.uk</u>

English and Maths to be emailed by 12.30pm Foundation work to be emailed by 2.30pm. This is to allow staff to respond to work completed daily

Close Reading

Modelled example

Question: How do you think Colin felt when he told Grimdok who he was?

Answer the question by using APE like this.

A	I think Colin was very nervous telling him.
Р	I know he was nervous because he gulped as he told Grimdok that he was only a kid.
E	Colin gulped. "Oh, I'm only a kid."

Now you have a go:

Question 1

On page 2 why did the villagers stop cheering?

Α	
Ρ	
_	
E	

Question 2

On page 3 whilst Colin, Logan and the villagers were frightened of Grimdok's magic, how do we know that Grimdok himself was not frightened?



<u>English</u> <u>Use these sentence openers to write your own ideas in the style of 'The Magic box'</u>
The smell of
The taste of
The feel/touch of
The thought of

The memory of			
The sound of			
The colour of			
The sight of			

<u>Maths</u>

Activity 2



You can choose which toy you buy from the shop and then imagine you are paying with a £5 note so e.g. your calculation would be

£5.00 £4.10


Remember your decimal points must be in the same place value column or they will get angry and make you get the wrong answer

Challenge


Lewis went to the shop and bought a magazine for £3.80, He paid for them with a £5.00 note How much change did the shopkeeper give him back?

Mia just loves swimming, and she bought some new goggles at \pm 7.40. She paid for them with a \pm 10.00 note How much change did she receive back?

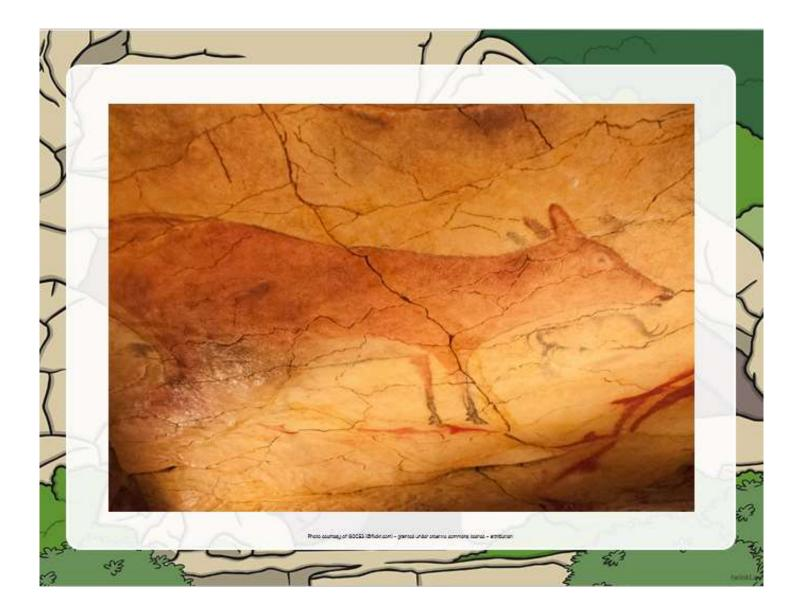
<u>KS2</u> Thursday 28th January 2021 – Year 3



<u>KS2</u> Thursday 28th January 2021 – Year 3



<u>KS2</u> Thursday 28th January 2021 – Year 3



<u>KS2</u> Thursday 28th January 2021 – Year 3

